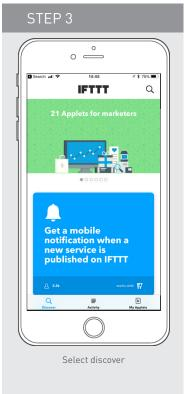
Ensure your Pulse hub is setup and working prior to connecting IFTTT.

Create Account

Connect your services to IFTTT

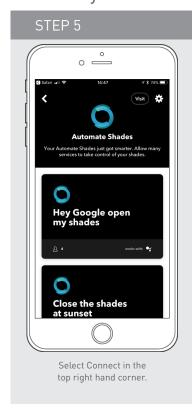




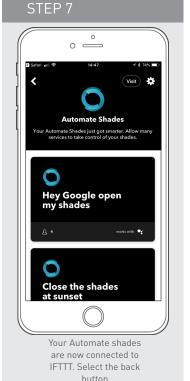




Connect your services to IFTTT







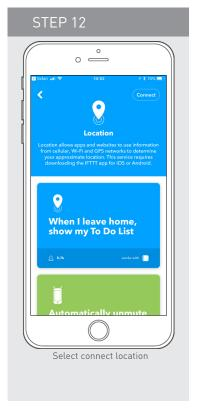


Connect your services to IFTTT

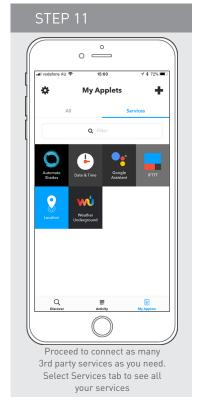





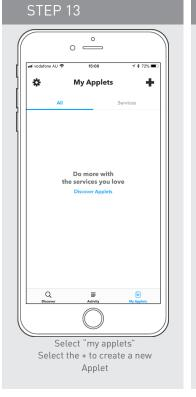




Creating Applets & IF Triggers



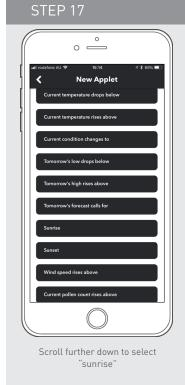






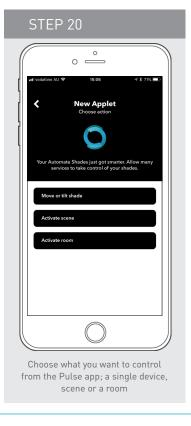
STEP 15 O Comment of the state of the state

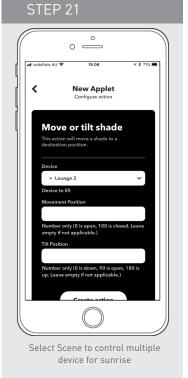






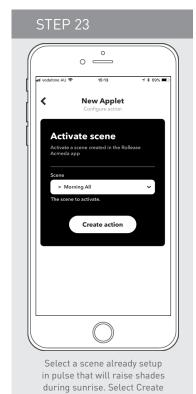




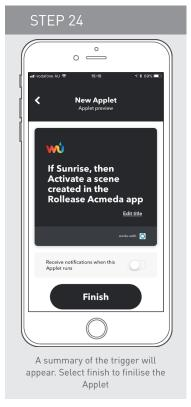








action



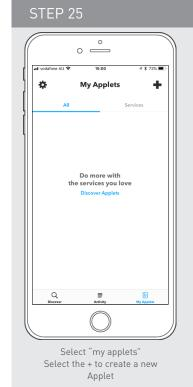
Repeat these steps and create as may applets you require

Example of Applet Triggers:

- Close shades at Sunset
- Close shades if above x Degrees
- Open shade if UV index rises above X

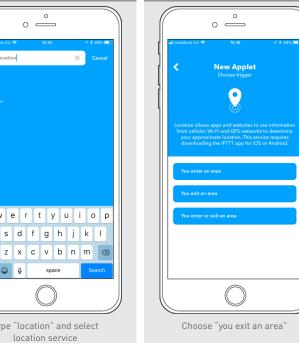
IFTTT brings all your IoT devices and apps together, here are some other comands that work with compatible apps and devices:

- If I turn on light; close my shade
- If the temperature rises close my shades
- If there is strong wind warning close my awning
- If there is rain forcast close my awnings









STEP 28

